





SUMMER 2023 SCHOOL NUTRITION PROGRAMS

Claiming Instructions for School Nutrition Programs While Operating the Seamless Summer Option (SSO)

This report is available from:

School Nutrition Team
Wisconsin Department of Public Instruction 125 South
Webster Street Madison, WI 53703
608-267-9228 dpifns@dpi.wi.gov

July 2023

The Wisconsin Department of Public Instruction does not discriminate on the basis of sex, race, color, religion, creed, age, national origin, ancestry, pregnancy, marital status or parental status, sexual orientation, or ability and provides equal access to the Boy Scouts of America and other designated youth groups.



Wisconsin Department of Public Instruction
Jill K. Underly, PhD, State Superintendent
Madison, Wisconsin

Contents

Wisconsin Department of Public Instruction	2
Claiming SSO and/or NSLP for the Month of June	4
June meals Split between NSLP/SBP and SSO	4
Submitting the Regular acedemic year portion of the June claim for NSL/ SBP	5
Submitting the SSO portion of the June claim, include the following information for each physically serving meals:	
Claiming SSO meals "Only" for July or August	
August meals Split between SSO and NSLP/SBP	9
Submitting the SSO portion of the August claim, include the following information for eaphysically serving meals: Error! Bookman	
Submitting the Regular acedemic year portion of the August claim for NSL/ SBP Error! defined.	Bookmark not
USDA Nondiscrimination Statement	10

Claiming SSO and/or NSLP for the Month of June

School Food Authorities that wish to serve summer meals, after the end of the academic school year under the Seamless Summer Option (SSO), must be found area eligible and apply to participate in the program. If some sites in an SFA are not area eligible, meals served at those sites must be claimed under the traditional National School Lunch Program (NSLP) and/or School Breakfast Program (SBP) by free and reduced eligibility.

June Meals Split between NSLP/SBP and SSO

In June, if an SFA operates both the NSLP/SBP and the SSO, the regular claim for the NSLP/SBP meals will be submitted through the online services portal and the SSO meals will be submitted as a manual email attachment to Michelle Zvonar at michelle.zvonar@dpi.wi.gov.

- 1. In the Online Services claiming portal, select the **month** for which you are claiming and the **correct year** from the drop-down boxes.
- 2. Then, click on "Template File." Do this step twice to save two copies of the month's Excel template file to your computer. (The second template file will be used to submit the SSO claim amendment for the Splitmonth SSO meals).



3. Rename the second attachment as (Month) SSO Claim, so you choose the right file when attaching to an email later.






Renamed SSO Claiming Template

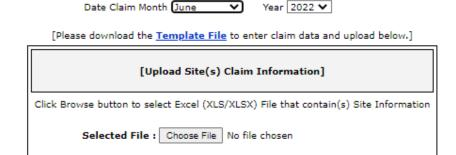
Submitting the Regular Academic School Year Portion of the June Claim for NSL/SBP

- 1. For the **Operating Days** of **regular** NSLP (non-SSO) operation, use the **Regular Claiming Template** that you saved to your compter and submit your claim following the standard claiming procedures including an edit check. Submit the claim through Online Services as usual.
- 2. Enter the actual number of students approved for free or reduced, program operating days of regular service, actual site enrollment, and average daily attendance for those **regular operating days** of service.

	_	-	_	_	-	_			-		_	
				Student	Student				Free	Reduced	Paid	Total CEP
Agency	School			Approved	Approved	Days			Student	Student	Student	Meals (CEP
Code	Code	Program	Date Claim	Free	Reduced	Operating	Enrollment	ADA	Meals	Meals	Meals	Sites Only)
542856	60	NSL	03/01/2020	45	0	10	50	47	0	0	0	400
542856	80	NSL	03/01/2020	20	5	10	50	45	150	40	200	0
542856	100	NSL	03/01/2020	25	10	10	50	49	175	80	100	0

3. **Delete top row of headings** then save and browse for this **regular** NSL file and upload the file into the Online Services claiming portal as usual.







4. Once the standard claiming procedure is complete and the regular meals have been submitted into the online claiming portal, repeat this process for each school nutrition program in which your SFA participates.

Submitting the SSO Portion of the June Claim: include the following information for each site serving meals

1. To submit the SSO part of the monthly claim, a claim template that only includes the SSO meals, must be emailed to Michelle Zvonar at michelle.zvonar@dpi.wi.gov. Use the second, renamed SSO claim template file that was saved to your computer, from the Template File instructions in #3 above. Gather all the SSO point of service (POS) documentation. Open the SSO Excel claim file to begin.



Renamed SSO Claiming

- **2. Days Operating Calculation (**Column G) The number used for **operating days** is the number of days for which meals were served under SSO.
- 3. Free Student Meals (Column J) Add up all the meals served under SSO (by program) from your point of service (POS) count sheets and enter this total number of meals into the Free Student Meals column as all meals are claimed at the free rate.

	_	_	_	_							_	
)					
				Student	Student				Free	Reduced	Paid	Total CEP
Agency	School			Approved	Approved	Days			Student	Student	Student	Meals (CEP
Code	Code	Program	Date Claim	Free	Reduced	Operating	Enrollment	ADA	Meals	Meals	Meals	Sites Only)
542856	60	NSL	03/01/2020	0	0	12	0	0	1000	0	0	0
542856	80	NSL	03/01/2020	0	0	0	0	0	0	0	0	0
542856	100	NSL	03/01/2020	0	0	0	0	0	0	0	0	0
						\	,					

Note: If the claiming site is a Community Eligibility Participation (CEP) site, total meals served needs to be entered into <u>both</u> the Free Student Meals column (Column J) <u>and</u> the Total CEP Meals column (Column M) which is different from normal CEP claim submission.

								,	$\overline{}$	\		
				Student	Student				Free	Reduced	Paid	Total CEP
Agency	School			Approved	Approved	Days			Student	Student	Student	Meals (CEP
Code	Code	Program	Date Claim	Free	Reduced	Operating	Enrollment	ADA	Meals	Meals	Meals	Sites Only)
542856	60	NSL	03/01/2020	0	0	12	0	0	1000	0	0	1000
542856	80	NSL	03/01/2020	0	0	0	0	0	0	0	0	0
542856	100	NSL	03/01/2020	0	0	0	0	0	0	0	0	── �

4. Enrollment (Column H) – To calculate Enrollment for the SSO claim, take the number of total student meals recorded under the Free Student Meals column, and divide this number by the Days Operating, and round up to the nearest whole number. In the example: 1000 Free Student Meals divided by 12 Operating days equals 83.33; when rounded up to the nearest whole number this equals an Enrollment of 84. Always round up even if it is .01.

T													
					Student	Student				Free	Reduced	Paid	Total CEP
	Agency	School			Approved	Approved	Days		1	Student	Student	Student	Meals (CEP
	Code	Code	Program	Date Claim	Free	Reduced	Operating	Enrollment	ADA	Meals	Meals	Meals	Sites Only)
	542856	60	NSL	03/01/2020	0	0	12	84	0	1000	0	0	0
	542856	80	NSL	03/01/2020	0	0	0	0	0	0	0	0	0
	542856	100	NSL	03/01/2020	0	0	0	0	0	0	0	0	0
								$\overline{}$					

5. Student Approved Free (Column E) and (average daily attendance) ADA (Column I) - Use the same number that was calculated for Enrollment (Column H) and enter this number into Student Approved Free and ADA. Always round up even if it is .01.

Α	В	С	D	E	F	G	Н	1	J	K	L	M
									`			
				Student	Student				Free	Reduced	Paid	Total CEP
Agency	School			Approved	Approved	Days			Student	Student	Student	Meals (CEP
Code	Code	Program	Date Claim	Free	Reduced	Operating	Enrollment	ADA	Meals	Meals	Meals	Sites Only)
542856	60	NSL	03/01/2020	84	◆ 0	12	84	84	1000	0	0	0
542856	80	NSL	03/01/2020	0	0	0	0	0	0	0	0	0
542856	100	NSL	03/01/2020	0	0	0	0	0	0	0	0	0
								()			

All CEP sites will use this same process, but they will enter total meals into the Total CEP Meals column.

				_					-		_	
)			
				Student	Student				Free	Reduced	Paid	Total CEP
Agency	School			Approved	Approved	Days			Student	Student	Student	Meals (CEP
Code	Code	Program	Date Claim	Free	Reduced	Operating	Enrollmen	ADA	Meals	Meals	Meals	Sites Only)
542856	60	NSL	03/01/2020	84	0	12	84	84	1000	0	0	1000
542856	80	NSL	03/01/2020	0	0	0	(0	0	0	0	0
542856	100	NSL	03/01/2020	0	0	0	0	0	0	0	0	0

- 6. Final steps to submit your SSO Excel claim for submission.
 - Delete the top row heading.
 - Delete any rows that do not have information recorded (do not delete columns).
 - Save this attachment to your computer.

Examp	le:											
542856	60	NSL	03/01/2020	84	0	12	84	84	1000	0	0	0

- 7. Once the SSO claim is complete, and saved to your computer:
 - Email it as an electronic Excel attachment to Michelle Zvonar at michelle.zvonar@dpi.wi.gov.
 - Email subject line must read: SSO Claim, Month, Agency#, SFA name, program name.
 - Attach the SSO claim file, in **Excel format**, to the email. DO NOT FAX or Scan.
 - Repeat the above process and submit separate Excel spreadsheets for <u>each school nutrition program</u> your SFA is utilizing to provide meals under SSO.

Claiming Only SSO meals for June, July, and/or August

In the summer months where only the SSO was operated, SSO "ONLY" claims are submitted as electronic email attachments to Michelle Zvonar at michelle.zvonar@dpi.wi.gov.

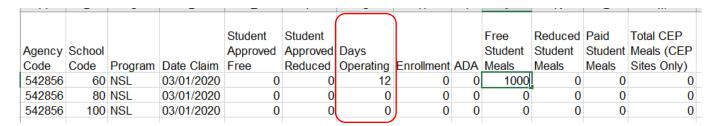
- 1. In the Online Services claiming portal, select the **month** for which you are claiming and the **correct year** from the drop-down boxes.
- 2. Then, click on "Template File." save the Excel template file to your computer.



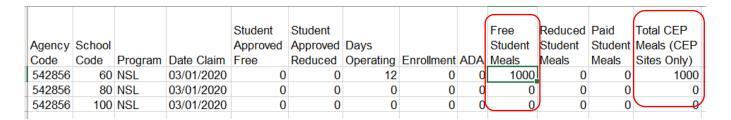
3. Rename the attachment as (Month) SSO Claim.



- **4. Days Operating Calculation (**Column G) The number used for **operating days** is the number of days for which meals were served <u>under SSO</u>.
- 5. Free Student Meals (Column J) Add up all the meals served under SSO (by program) from your point of service (POS) count sheets and enter this total number of meals into the Free Student Meals column as all meals are claimed at the free rate.



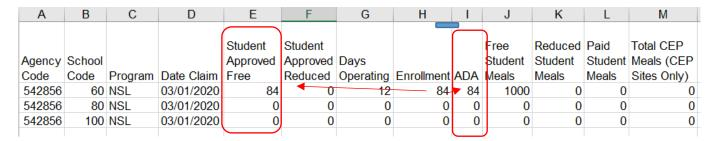
Note: If the claiming site is a Community Eligibility Participation (CEP) site, total meals served needs to be entered into <u>both</u> the Free Student Meals column (Column J) <u>and</u> the Total CEP Meals column (Column M) which is different from normal CEP claim submission.



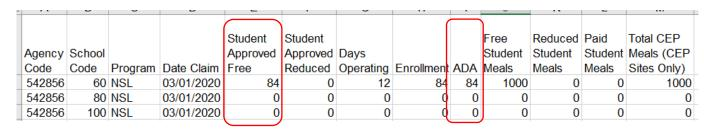
6. Enrollment (Column H) – To calculate Enrollment for the SSO claim, take the number of total student meals recorded under the Free Student Meals column, and divide this number by the Days Operating, and round up to the nearest whole number. In the example: 1000 Free Student Meals divided by 12 Operating days equals 83.33; when rounded up to the nearest whole number this equals an Enrollment of 84. Always round up even if it is .01.

				Student	Student				Free	Reduced	Paid	Total CEP
Agency	School			Approved	Approved	Days			Student	Student	Student	Meals (CEP
Code	Code	Program	Date Claim	Free	Reduced	Operating	Enrollment	ADA	Meals	Meals	Meals	Sites Only)
542856	60	NSL	03/01/2020	0	0	12	84	0	1000	0	0	0
542856	80	NSL	03/01/2020	0	0	0	0	0	0	0	0	0
542856	100	NSL	03/01/2020	0	0	0	0	0	0	0	0	0

7. Student Approved Free (Column E) and (average daily attendance) ADA (Column I) - Use the same number that was calculated for Enrollment (Column H) and enter this number into Student Approved Free and ADA. Always round up even if it is .01.



All CEP sites will use this same process, but they will enter total meals into the Total CEP Meals column.



- 8. Final steps to submit your SSO Excel claim for submission.
 - Delete the top row heading.
 - Delete any rows that do not have information recorded (do not delete columns).
 - Save this attachment to your computer.

Exampl												
542856	60	NSL	03/01/2020	84	0	12	84	84	1000	0	0	0

- 9. Once the SSO claim is complete, and saved to your computer:
 - Email it as an electronic Excel attachment to Michelle Zvonar at michelle.zvonar@dpi.wi.gov.
 - Email subject line must read: SSO Claim, Month, Agency#, SFA name, program name.
 - Attach the SSO claim file, in Excel format, to the email. DO NOT FAX or Scan.
 - Repeat the above process and submit separate Excel spreadsheets for <u>each school nutrition program</u> your SFA is utilizing to provide meals under SSO.

August Meals Split Between SSO and NSLP/SBP

In August, if an SFA operates both the SSO and the NSLP/SBP, the SSO meals will be submitted as a manual email attachment to Michelle Zvonar at michelle.zvonar@dpi.wi.gov. The regular claim for the NSLP/SBP meals will be submitted through the online services portal.

Follow the same instructions for June Meals Split between SSO and NSLP/SBP using the August 2023 templates.

USDA Nondiscrimination Statement

In accordance with federal civil rights law and U.S. Department of Agriculture (USDA) civil rights regulations and policies, this institution is prohibited from discriminating on the basis of race, color, national origin, sex (including gender identity and sexual orientation), disability, age, or reprisal or retaliation for prior civil rights activity.

Program information may be made available in languages other than English. Persons with disabilities who require alternative means of communication to obtain program information (e.g., Braille, large print, audiotape, American Sign Language), should contact the responsible state or local agency that administers the program or USDA's TARGET Center at (202) 720-2600 (voice and TTY) or contact USDA through the Federal Relay Service at (800) 877-8339.

To file a program discrimination complaint, a Complainant should complete a Form AD-3027, USDA Program Discrimination Complaint Form which can be obtained online

at: https://www.usda.gov/sites/default/files/documents/ad-3027.pdf, from any USDA office, by calling (866) 632-9992, or by writing a letter addressed to USDA. The letter must contain the complainant's name, address, telephone number, and a written description of the alleged discriminatory action in sufficient detail to inform the Assistant Secretary for Civil Rights (ASCR) about the nature and date of an alleged civil rights violation. The completed AD-3027 form or letter must be submitted to USDA by:

1. mail:

U.S. Department of Agriculture Office of the Assistant Secretary for Civil Rights 1400 Independence Avenue, SW Washington, D.C. 20250-9410; or

2 fax:

(833) 256-1665 or (202) 690-7442; or

3. email:

Program.Intake@usda.gov

This institution is an equal opportunity provider.